
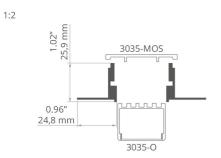
# Profile 3035-KR-KOZE Ref. A01780

Ref. arch C1780



## **TECHNICAL DRAWING**





- Mounting track
- Component of the mounting track
- Edge profile to be adhered and covered with plaster

## APPLICATION

- building openwork mounting tracks for lighting fixtures

### MOUNTING

- combined with bridges, using dedicated accessories

#### ADDITIONAL INFORMATION

- standard lengths of KLUŚ profiles and covers: 1000 mm (tolerance ± 1.5 mm) and 2005 mm / 3010 mm (tolerance + 5 mm); for selected covers: 6050 mm, 10050 mm (tolerance + 5 mm)
- when choosing a different length of profiles / covers than available in the standard, you should additionally choose the cutting service at KLUŚ

### **TECHNICAL SPECIFICATIONS**


Material	aluminum	Leng
Color	silver non anodized	1000
Width	24.8 mm	
Height	24 mm	2005
Building type Facility zone	Commercial, Residential, HoReCa object, Retail, Entertainment/ Arts industrial and technical	3010
Can be easily connected into runs	yes	
Mounting to drywall	yes	
To cover with plaster	yes	

Length	Ref
1000 mm	A01780N_1 C1780NA_1
2005 mm	A01780N_2 C1780NA_2
3010 mm	A01780N_3 C1780NA_3





**RELATED PROFILES > MOUNTING TRACKS** 



**RAM-3035-KOZE** A18056 Ref. arch 18056

